RTHB SERIES

High Attenuation Three-Phase Filter with Many Current Variations (Rectangular Type)



FEATURES

- 6 to 150A wide range lineup.
- Rectangular shape with L2 high attention.
- Thin.
- Self-tightening screws and an open/close type cover make wiring work easier.
- Terminal block cover included for safety.
- Compliant with RoHS directives.

SAFETY STANDARDS

UL1283 File No. E62388 EN60939 Licence Ref. No. SE/07115-4

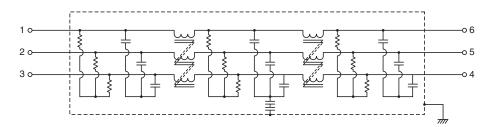
PRODUCT IDENTIFICATION

 RTHB
 -5

 Rated current
 Number indicating the rated voltage

 Series name

CIRCUIT DIAGRAM



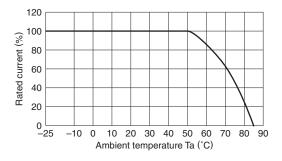
• Conformity to RoHS Directive: This means that, in conformity with EU Directive 2002/95/EC, lead, cadmium, mercury, hexavalent chromium, and specific bromine-based flame retardants, PBB and PBDE, have not been used, except for exempted applications.

• All specifications are subject to change without notice.

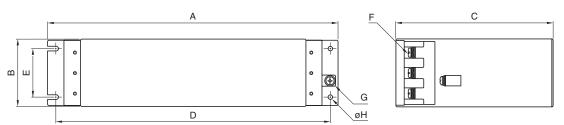
ELECTRICAL CHARACTERISTICS

Part No.	Rated voltage (AC/DC)	Rated current (AC/DC)	Withstand voltage	Insulation resistance	Leakage current	Operating temperature range	With derating over	DC resistance (mΩ)	Attenuation frequency range (MHz)		Weight
									Common mode	Differential mode	(kg)
									at 25dB	at 25dB	
RTHB-5006	500V	6A			2.5mA max.	-25 to +85℃	50°C	290 max.	0.1 to 30	0.1 to 30	0.75
RTHB-5010		10A						120 max.	0.1 to 20	0.2 to 30	0.78
RTHB-5020		20A						50 max.	0.1 to 20	0.2 to 30	1.10
RTHB-5030		30A	AC.2500V	100MΩ	[250V/60Hz]			26 max.	0.2 to 20	0.2 to 30	1.10
RTHB-5040		40A	60s	min.	5mA max. [500V/60Hz]			20 max.	0.2 to 20	0.1 to 30	2.24
RTHB-5050		50A	[Between line	[DC.500V/				14 max.	0.2 to 20	0.2 to 30	2.24
RTHB-5060		60A	to ground]	1min]				10 max.	0.2 to 20	0.2 to 10	2.24
RTHB-5080		80A						10 max.	0.1 to 10	0.2 to 30	7.70
RTHB-5100		100A						8 max.	0.1 to 10	0.2 to 30	8.20
RTHB-5150		150A						6 max.	0.1 to 10	0.2 to 30	12.50

DERATINGS

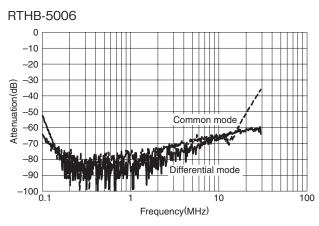


SHAPES AND DIMENSIONS

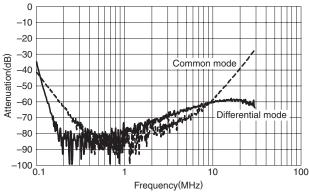


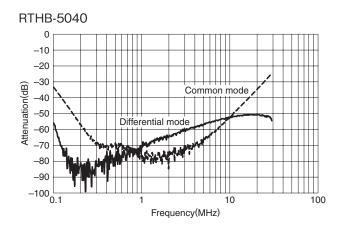
									Dimensions in mm
Part No.	Α	В	С	D	E	F	G	φH	Recommended clamping torque
RTHB-5006	010	64	100	200	40	M4	M4	4.5	
RTHB-5010	210								
RTHB-5020	040	64	115	230	40	M4	M4	4.5	M4∶1.27N • m
RTHB-5030	240								
RTHB-5040									M5∶2.5N • m
RTHB-5050	300	80	140	285	46	M5	M4	5.5	M6∶4.8N • m
RTHB-5060									M8∶7.64N • m
RTHB-5080	470	100	205	452	63	M8	M6	6.5	
RTHB-5100	472								
RTHB-5150	534	100	234	514	63	M8	M6	6.5	

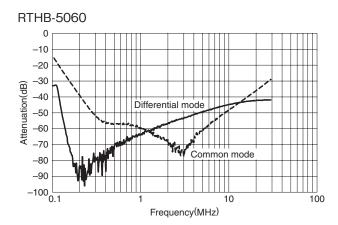
ATTENUATION vs. FREQUENCY CHARACTERISTICS

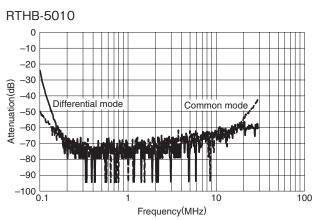


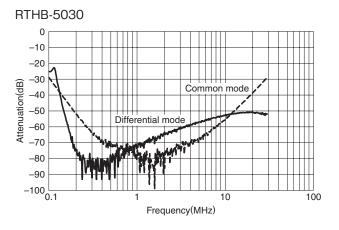


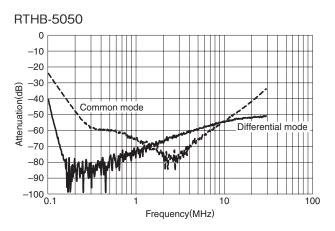


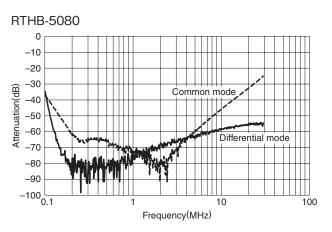


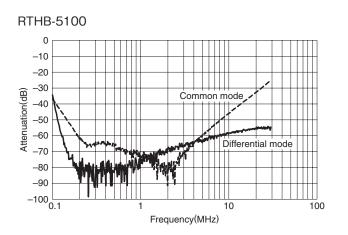












RTHB-5150

