

Dual or Quad Selectable Programmable Crystal Oscillator Output: LV-PECL

SG-8503CA / SG-8504CA

• Dual frequency Selectable: SG-8503CA, $7.0 \times 5.0 \times 1.5$ mm (6 pins)

• Quad frequency Selectable: SG-8504CA, 7.0 × 5.0 × 1.5 mm (8 pins)

Frequency range:Supply voltage:50 MHz to 800 MHz2.5 V to 3.3 V

Features

- User-specified two (FSEL) or four (FSEL0, FSEL1) startup frequencies
- High frequency fundamental tone crystal, Low jitter PLL technology
- Available field oscillator programmer "SG-Writer II"

Application

OTN, BTS, Test Instrument



Specifications (characteristics)

Item	Symbol	Specifications	Conditions / Remarks		
Output frequency range	fo	50 MHz to 800 MHz	-		
Supply voltage	V _{cc}	2.5 V - 0.125 V to 3.3 V + 0.33 V	-		
Storage temperature	T_stg	-55 °C to +125 °C	Store as bare product after packing		
Operating temperature	T_use	-40 °C to +85 °C	-		
Frequency tolerance *1	f_tol	±31.5 × 10 ⁻⁶ , ±50 × 10 ⁻⁶	Includes frequency aging (10 years)		
Current consumption	Icc	90 mA Max.	OE Active, L_ECL = 50Ω		
Disable current	l dia	40 mA Max.	OE Inactive, Output Standby: Hi-Z mode		
Disable current	I_dis	70 mA Max.	OE Inactive, Output Standby: Fix mode		
Symmetry	SYM	45 % to 55 %	At outputs crossing point		
Output valtage	V _{OH}	Vcc - 1.025 V Min.	DC characteristics		
Output voltage	V _{OL}	Vcc - 1.62 V Max.	DC characteristics		
Output load condition	L_ECL	50 Ω	Termination to Vcc - 2.0 V		
Innest caltage	V _{IH}	70% Vcc Min.	SG-8503CA: OE, FSEL		
Input voltage	V _{IL}	30% Vcc Max.	SG-8504CA: OE, FSEL0, FSEL1		
Rise time / Fall time	tr/tf	400 ps Max.	Between 20% and 80% of (V _{OH} - V _{OL})		
Start-up time	t_str	10 ms Max.	Time at minimum supply voltage to be 0 s		
Setting time for frequency change	t _{SET1}	1.5 ms Max.	SG-8503CA: From setting FSEL pin to output new frequency SG-8504CA: From setting FSEL0 / FSEL1 pin to output new frequency		

^{*1} Frequency tolerance includes initial frequency tolerance, temperature variation, supply voltage change, reflow drift and 10 years aging at +25 °C.

Product Name (Standard form)

- Model, ② Package type,
 - ③ Frequeny-0 (50 ~ 800 MHz), ④ Frequency-1 (50 ~ 800 MHz), ⑤ Internal crystal frequency, ⑥ Output enable pin Polarity,
 - Supply voltage/Output format,
 Frequency tolerance/Operating temperature,
 Output standby type

Product Name (Standard form)

<u>SG-8504 CA</u> <u>156.2MHz</u> <u>nnnn</u> <u>A</u> <u>P</u> <u>R</u> <u>L</u> <u>Z</u> ① ② ③ ④ ⑤ ⑥ ⑦ ⑧ ⑨

- ① Model, ② Package type,
- Trequeny-0 (50 ~ 800 MHz),

 Parameter identifier,

 Internal crystal frequency,

 Output enable pin Polarity,
- ② Supply voltage/Output format, ® Frequency tolerance/Operating temperature, ⑨ Output standby type

⑤ Internal crystal									
frequency									
Α	114.1444 MHz								

© Output enable							
pin Polarity							
Р	Active High						
Q	Active Low						

Output format							
Output format							
R 2.5 V ~ 3.3 V/LVPECL							

Frequency tolerance/							
Operating temperature							
K	$\pm 31.5 \times 10^{-6}$ /-40 to +85 °C						
L	±50 × 10 ⁻⁶ /-40 to +85 ℃						
	·						

	Output standby type							
	F	Fix (OUT="L", OUTN="H")						
I	Z	High-Z						

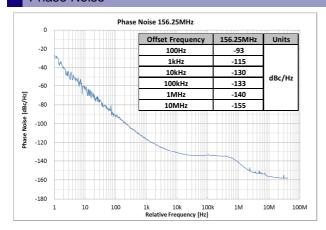
Phase Jitter

	Offset Frequency	100.00 MHz	125.00 MHz	156.25 MHz	250.00 MHz	312.50 MHz	500.00 MHz	625.00 MHz
Phase jitter *2 Typ.	12 kHz to 20 MHz	0.31 ps	0.30 ps	0.26 ps	0.26 ps	0.29 ps	0.28 ps	0.29 ps

^{*2} In order to achieve optimum jitter performance, it is recommended that the capacitor (0.1 μF + 10 μF) between V_{CC} and GND pin should be placed as close to the V_{CC} pin as possible.

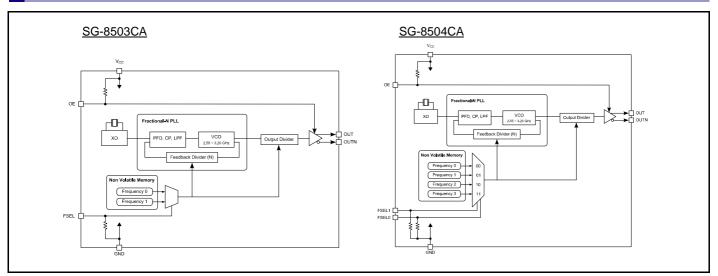


Phase Noise



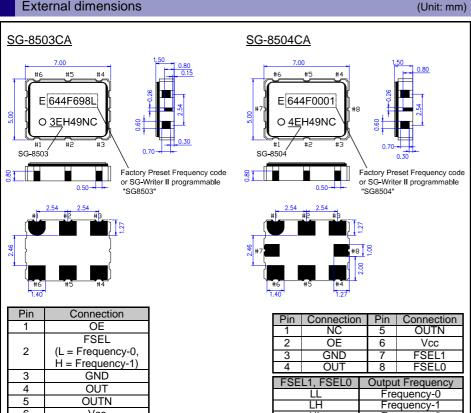


Block diagram



External dimensions

6

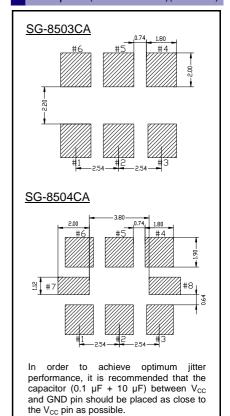


НІ

Frequency-2

Frequency-3

Footprint (Recommended)(Unit: mm)





Simulation Model

• IBIS Model is available. Please contact us.

ESD Rating

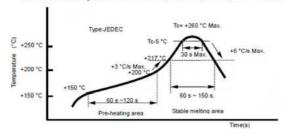
Human Body Model (HBM)	2000V
Machine Model (MM)	200V

Device Material & Enrivonmental Information

Model	Package Dimensions	# of Pins	Reference Weight (Typ.)	Terminal Material	Terminal Plating	Complies With EU RoHS	Pb Free	MSL Rating	Peak Temp. (Max)
SG-8503CA	7.0 x 5.0 x	6	167 mg	\A/	Au	Yes	Yes	1	260°C
SG-8504CA	1.5 mm	8	168 mg	W		165	res	1	200 C

SMD products Reflow profile (example)

The availability of the heat resistance for reflow conditions of JEDEC-STD-020D.01 is judged individually. Please inquire





Pb free.



- •Complies with EU RoHS directive.
 - *About the products without the Pb-free mark.
 Contains Pb in products exempted by EU RoHS directive.

(Contains Pb in sealing glass, high melting temperature type solder or other.)

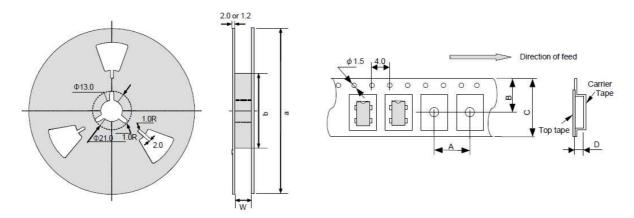


Device Marking

Model	Factory Programmed Part Marking	Field Programmable Part Marking (Blank Samples)
SG-8503CA	E 644F698L Logo mark 1 Pin mark Product Name #1 #2 #3 Production Lot Number	E SG8503 Logo mark 1 Pin mark Spec Name #1 #2 #3 Product Name Production Lot Number
SG-8504CA	Logo mark E 644F0001 #8 O 4EH49NC Product Name #1 #2 #3 Production Lot Number	#6 #5 #4 Logo mark E SG8504 #8 1 Pin mark O 4EA 49NC Spec Name #1 #2 #3 Production Lot Number

Standard Packing Specification

SMD products are packed in the shipping carton as below table in accordance with taping standards EIA-481 and IEC-60286



Standard Packing Quantity and Dimension (Unit: mm)

Model	Quantity Re		el dimension		Career Tape dimension				Direction of feed	
iviodei	(pcs/Reel)	а	b	W	Α	В	С	D	(L=left direction)	
SG-8503CA SG-8504CA	1000	Ф180	Ф60	17	8	9.25	16	2.1	L	

PROMOTION OF ENVIRONMENTAL MANAGEMENT SYSTEM CONFORMING TO INTERNATIONAL STANDARDS

At Seiko Epson, all environmental initiatives operate under the Plan-Do-Check-Action (PDCA) cycle designed to achieve continuous improvements. The environmental management system (EMS) operates under the ISO 14001 environmental management standard.

All of our major manufacturing and non-manufacturing sites, in Japan and overseas, completed the acquisition of ISO 14001 certification.

ISO 14000 is an international standard for environmental management that was established by the International Standards Organization in 1996 against the background of growing concern regarding global warming, destruction of the ozone layer, and global deforestation.

WORKING FOR HIGH QUALITY

In order provide high quality and reliable products and services than meet customer needs.

Seiko Epson made early efforts towards obtaining ISO9000 series certification and has acquired ISO9001 for all business establishments in Japan and abroad. We have also acquired ISO/TS 16949 certification that is requested strongly by major automotive manufacturers as standard.

ISO/TS16949 is the international standard that added the sector-specific supplemental requirements for automotive industry based on ISO9001.

Explanation of the mark that are using it for the catalog



►Pb free.



- ► Complies with EU RoHS directive.
 - *About the products without the Pb-free mark.

 Contains Pb in products exempted by EU RoHS directive.

 (Contains Pb in sealing glass, high melting temperature type solder or other.)



▶ Designed for automotive applications such as Car Multimedia, Body Electronics, Remote Keyless Entry etc.



▶ Designed for automotive applications related to driving safety (Engine Control Unit, Air Bag, ESC etc).

Notice

- This material is subject to change without notice.
- Any part of this material may not be reproduced or duplicated in any form or any means without the written permission of Seiko Epson.
- The information about applied data, circuitry, software, usage, etc. written in this material is intended for reference only. Seiko Epson
 does not assume any liability for the occurrence of customer damage or infringing on any patent or copyright of a third party. This
 material does not authorize the licensing for any patent or intellectual copyrights.
- When exporting the products or technology described in this material, you should comply with the applicable export control laws and regulations and follow the procedures required by such laws and regulations.
- You are requested not to use the products (and any technical information furnished, if any) for the development and/or manufacture of
 weapon of mass destruction or for other military purposes. You are also requested that you would not make the products available to
 any third party who may use the products for such prohibited purposes.
- These products are intended for general use in electronic equipment. When using them in specific applications that require extremely high reliability, such as the applications stated below, you must obtain permission from Seiko Epson in advance.
 - / Space equipment (artificial satellites, rockets, etc.) / Transportation vehicles and related (automobiles, aircraft, trains, vessels, etc.) / Medical instruments to sustain life / Submarine transmitters / Power stations and related / Fire work equipment and security equipment / traffic control equipment / and others requiring equivalent reliability.
- All brands or product names mentioned herein are trademarks and/or registered trademarks of their respective.